Batteries

NiCd Battery pack 1.6 - 4.5 Ah

Nickel-cadmium cells (NiCd)

Product description

- High-temperature NiCd battery pack for use with emergency lighting units
- 4-year design life
- 1-year guarantee

Properties

- Constant high-temperature operation
- Temperature depending on the used emergency lighting unit (refer to respective emergency control gear datasheet)
- Good charging properties at high temperature
- High energy maintenance of the charged battery
- Certified quality manufacturer
- Casing material made of polycarbonate
- 1.0 m integrated double-insulated cable
- 1.0 mm² solid wire
- Suitable for emergency lighting equipment as per IEC 60598-2-22



Standards, page 4



Fig. 1



Fig. 2



Fig. 3



Fig. 4

NiCd Battery pack 1.6 – 4.5 Ah

Nickel-cadmium cells (NiCd)

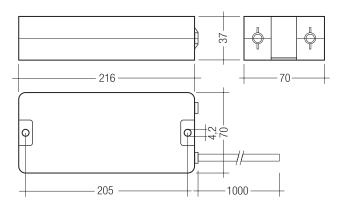


Fig. 1

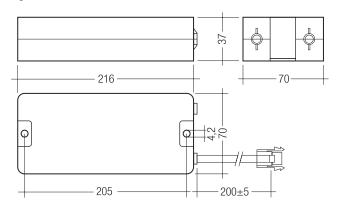


Fig. 2

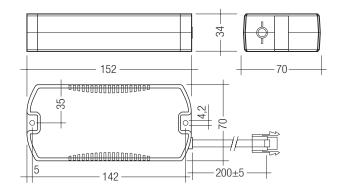


Fig. 3

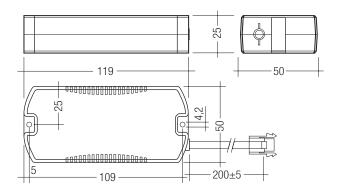


Fig. 4

Technical data

Battery voltage per cell	1.2 V
Battery casing temp. range (design life of 4 years)	refer to emergency control gear datasheet

Ordering data

Туре	Article number	Packaging, carton	Packaging, outer box	Weight per pc.
Battery pack 1.6 Ah	,			· ·
Pack-NiCd 3C	89899676	5 pc(s).	25 pc(s).	0.302 kg
Pack-NiCd 4C	89899677	5 pc(s).	25 pc(s).	0.342 kg
Pack-NiCd 5C	89899678	5 pc(s).	25 pc(s).	0.390 kg
Pack-NiCd 6C	89899679	5 pc(s).	25 pc(s).	0.430 kg
Battery pack 1.8 Ah				
Pack-NiCd 3C CON	28001221	5 pc(s).	10 pc(s).	0.200 kg
Pack-NiCd 4C CON	28001222	5 pc(s).	10 pc(s).	0.250 kg
Battery pack 4.5 Ah				
Pack-NiCd 3D CON	89800389	5 pc(s).	10 pc(s).	0.534 kg
Pack-NiCd 4D CON	89800390	5 pc(s).	10 pc(s).	0.661 kg
Pack-NiCd 5D CON	28001181	5 pc(s).	10 pc(s).	0.840 kg
Pack-NiCd 6D CON	89800391	5 pc(s).	10 pc(s).	0.990 kg

Spezific technical data

Туре	Article number	Figure	Number of cells	Capacity	Dimensions L x W x H
Battery pack 1.6 Ah					
Pack-NiCd 3C	89899676	1	3	1.6 Ah	216 x 70 x 37 mm
Pack-NiCd 4C	89899677	1	4	1.6 Ah	216 x 70 x 37 mm
Pack-NiCd 5C	89899678	1	5	1.6 Ah	216 x 70 x 37 mm
Pack-NiCd 6C	89899679	1	6	1.6 Ah	216 x 70 x 37 mm
Battery pack 1.8 Ah with cont	nector				
Pack-NiCd 3C CON	28001221	4	3	1.8 Ah	119 x 50 x 25 mm
Pack-NiCd 4C CON	28001222	4	4	1.8 Ah	119 x 50 x 25 mm
Battery pack 4.5 Ah with con	nector			·	
Pack-NiCd 3D CON	89800389	3	3	4.5 Ah	152 x 70 x 34 mm
Pack-NiCd 4D CON	89800390	3	4	4.5 Ah	152 x 70 x 34 mm
Pack-NiCd 5D CON	28001181	2	5	4.5 Ah	216 x 70 x 37 mm
Pack-NiCd 6D CON	89800391	2	6	4.5 Ah	216 x 70 x 37 mm

1. Standards

The battery cells are designed to comply with the IEC international standard and tested according to the normative permanent charge endurance test described in the IEC 61951-1 standard. This performance is mandatory for use in Emergency Lighting Units to comply with the IEC 60598 2.22.

1.1 Glow-wire test

according to EN60598-1 with increased temperature of 850 °C passed.

2. Thermal data

2.1 Storage conditions

- Store batteries within the specified temperature range in low humidity conditions. Optimal storage conditions are:
 - temperature: +5...+25°C
 - relative humidity: 65 % ±5 %
- · Avoid atmosphere with corrosive gas
- · Disconnect batteries before store or delivery
- Avoid storage of discharged batteries
- Maximum storage time without recharging the batteries: 6 months
- A long term storage in open circuit leads to battery self discharge and deactivation of chemical components. It could be required to charge and discharge the batteries a few times to recover the initial performance.

3. Installation & commissioning

3.1 Activating NiCd batteries

When using rechargeable NiCd batteries for emergency lighting following point are essential in order to achieve the specified design life time of the batteries:

In order to activate new batteries, 2-3 full charging-discharging are needed to make sure batteries achieve their rated capacity. This activating process is defined by running 2-3 full charging (24 hrs) and discharging (1/2/3 hrs) cycles of the batteries. If this activation process is not conducted the emergency luminaire may not pass the initial duration test. If the first duration test fails, please repeat the test once again after a 24 hour charging period.

3.2 Avoidance of excessive cycling

During building installations, in many cases, mains supply is not available on a permanent 24-hour basis which then leads to unwanted, uncontrolled excessive battery cycles. This has a very strong effect on the design life time of the battery. Make sure that in such situations, the battery remains disconnected in the luminaire till the mains power supply is stable on a 24-hour basis. It is strongly recommended to refer to the datasheets of Tridonic emergency control gears to avoid excessive cycling. At the same time, make sure that this

It is strongly recommended to refer to the datasheets of Tridonic emergency control gears to avoid excessive cycling. At the same time, make sure that this information is handed over to the installation staff / electrician in order to ensure a proper way of installation and commissioning.

3.3 Avoidance of deep-discharge conditions

It is very important that NiCd batteries are not left connected for long periods in a discharged state. Following options may lead to a deep discharge situation and must be avoided:

- Storage periods of rechargeable batteries of over 6 month without recharging the battery packs.
- Shipment, storage of assembled emergency luminaires with battery pack connected to the emergency driver.
- Long periods of mains-interruptions of more than two weeks, once, the emergency system is installed and the battery pack is connected to the emergency driver.

4. Mechanical details

4.1 Battery leads

• Battery pack 1.6 Ah

Pre-assembled length: 1m double insulated lead Wire type: 1 mm² solid wire, UL 1015, from -20 °C to 105 °C, 600 V

• Battery pack 1.8 Ah / 4.5 Ah

Pre-assembled length: 0.2 m double-insulated cable with plug connection

0.8 m double-insulated cable with plug and

pre-stripped ends for connection with the emergency

unit

4.2 Emergency lighting unit end termination

• Battery pack 1.6 Ah

9.0 mm stripped insulation insulated with a shrink-on tube.

• Battery pack 1.8 Ah / 4.5 Ah

9.0 mm stripped insulation

5. Technical data Accu

Capacity				
Rated minimum capacity	1.6 Ah	1.8 Ah	4.5 Ah	
Typical weight per cell	45 g	45 g	124 g	
Cell dimensions				
Diameter	22.5 mm	22.5 mm	32.5 mm	
Height	42.5 mm	42.5 mm	60.5 mm	

Consult individual emergency control gear data sheet for maximum allowable temperatures and allowed number of discharge cycles.

6. Safety

- Do not short-circuit the battery pack when installing the luminaire make sure sharp edges do not come into contact with cables.
- $\bullet\,$ Do not open or damage the battery pack or throw it into a fire.
- Protect the battery against moisture and keep away from water.
- Do not expose the battery to direct sunlight or excessive heat (see storage conditions).
- Transport and store the battery only in its original packaging.
- Comply with the transport conditions of the transport company.
- Follow the instructions on the safety data sheets.



Damage/improper use

If the battery is damaged or user incorrectly vapours and liquids may escape from it. If you come into contact with battery fluid wash immediate with water and seek medical assistance if necessary.

7. Disposal

- Do not dispose of batteries with normal waste.
- Comply with local regulations when disposing of batteries.

8. Miscellaneous

8.1 Additional information

Additional technical information at www.tridonic.com \rightarrow Technical Data

Guarantee conditions at $\underline{www.tridonic.com} \rightarrow Services$

Life-time declarations are informative and represent no warranty claim No warranty if battery pack was opened.